cisco Meraki PRESIDIO°



FAMILY DATASHEET

MV Cloud-Managed Smart Cameras

Overview

The MV smart camera family brings simplicity and data-powered intelligence to the security camera world. Every MV model comes with a powerful processor—the same kind found in many of today's smartphones—and an innovative architecture that minimizes physical infrastructure as well as software requirements. These smart cameras not only help ensure physical safety and security, but also provide advanced business intelligence. MV smart cameras pack fast processing power, robust security features, and sophisticated analytics into a refreshingly simple package.



MV: beyond just security

By using on-device storage and MV Cloud Archive, Meraki smart cameras eliminate the need for a separate network video recorder (NVR), reducing cost, complexity, and additional points of failure. With the exception of the ultra-compact MV2 flex camera, all MV smart cameras have high-endurance storage directly on the camera for historical video. MV2 relies on cloud archive storage for historical video. Not only does this drastically simplify both installation and scaling, it also eliminates a major network security vulnerability in the IT infrastructure.

Free up IT resources and reduce troubleshooting time with features like LLDP insights, offline device alerting, and built-in remote tools. There's no need to purchase, download, or maintain additional software because MV cameras are managed

through the browser-based Meraki dashboard and operate using a licensing model. The Meraki dashboard ensures firmware updates and new features will continually roll out over the lifespan of the product, thereby increasing the overall value.

Equipped with an industry-leading processor, MV cameras are not only capable of providing high-definition video, they also allow for machine learning-based analytics, which previously required additional software and heavy-duty hardware. Harnessing the power of computer vision and machine learning, MV smart cameras can detect objects within a frame. This seemingly simple insight builds the foundation for more effective and efficient processes, like reducing wait times, journey pathing, and safe working practices.

Product highlights

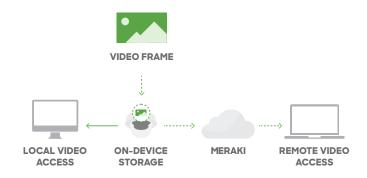
- Intelligent motion indexing with search engine
- Built-in motion analytics tools like Motion Search, Motion Recap, and Motion Heatmaps
- Intelligent object detection based on machine learning
- Eliminates special software or browser plug-in requirements
- Cloud-augmented edge storage minimizes infrastructure by removing the NVR
- Secure, encrypted control architecture
- Secure boot and signed firmware backed by hardware security chip
- Granular user access controls
- Wireless capability simplifies install and provides greater flexibility
- The Meraki dashboard simplifies operation
- Scales to any deployment size: 1 or 10,000+ cameras

Cutting-edge architecture with streamlined management

Meraki MV architecture

Meraki brings simplicity to security camera deployments with expertise in distributed computing. With cloud-augmented edge storage, MV smart cameras provide groundbreaking ease of installation, configuration, and operation. Eliminating the NVR reduces equipment CapEx and the simplified architecture minimizes lifetime OpEx costs.

Each MV smart camera comes with integrated, ultra-reliable, industrial-grade storage. This cutting-edge technology allows the system to efficiently scale to any size, with storage expanding with the addition of each camera. Plus, as video is stored locally, administrators can rest easy knowing that even if the network connection cuts out, the cameras will continue to record footage.



Integrated wireless for flexible deployments

As the primary storage is on the camera itself, very little bandwidth is used unless video is being watched. This unique architecture makes it possible to wirelessly deploy MV smart cameras with minimal impact to the network. All MVs have wireless functionality built in, meaning they can be deployed without having to run new cabling for connectivity. The option for wireless deployments offers organizations an easy upgrade path for analog cameras without the need for recabling and allows greater flexibility for remote or temporary sites.



Simply cloud managed

The innovative Meraki web-based dashboard has revolutionized networks around the world, and brings the same benefits to networked video surveillance. Zero-touch configuration, remote troubleshooting, and the ability to manage distributed sites through a single dashboard eliminate many of the headaches administrators have dealt with for decades. The Meraki dashboard and Meraki Vision portal—a dedicated user interface for viewing and interacting with video—make the need for video management software (VMS) a thing of the past.



Easy to access, easy to control

The Meraki dashboard and Meraki Vision portal allow for flexible management and viewing— whether locally or remotely via automatic cloud proxy. This means that users can access video on a variety of devices without installing software or plug-ins or worrying about complicated VPN setup.

To ensure that users are only accessing video appropriate for their role, the Meraki dashboard has granular controls that allow organizations to define what a user can and cannot do. For example, a store manager would not need to change camera settings or access cameras at other stores they do not manage. Camera-only roles allow administrators to prevent security staff from changing network settings, limit views to selected cameras, or restrict the export of video, while access logs allow network administrators to audit video viewing, exports, and more.

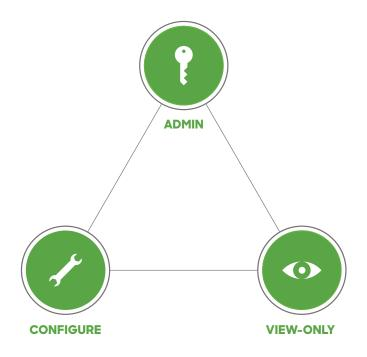
With Meraki cloud authentication architecture, the controls scale for any organization and support security assertion markup language (SAML) integration. For larger and more dynamic organizations, camera permissions can be configured based on camera roles instead of individually assigning them.



Secure and always up-to-date

Centralized cloud management offers one of the most secure platforms available for camera operation. Built with Cisco Trust Anchor Modules, secure boot, firmware image signing, and runtime defenses, MV smart cameras are protected and tamper-proof. Access to the camera is encrypted with a public key infrastructure (PKI) that includes individual camera certificates. Local video is also encrypted by default and adds a final layer of security. All security measures are on by default, require no user configuration, and cannot be turned off.

Software updates are managed automatically for the delivery of new features and to enable rapid security updates. Scheduled maintenance windows ensure the MV family continues to address users' needs with the delivery of new features as part of the cloud service.



Improving processes and providing business insights

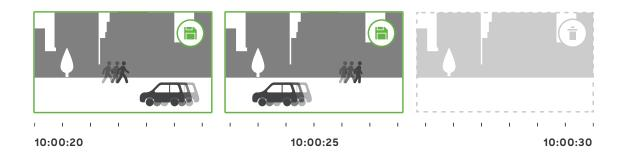
Optimized retention

MV smart cameras have flexible options for video quality and retention policies to meet a variety of deployment needs. Real-time retention estimates for each camera are provided in the dashboard, showing how different bit-rate and frame-rate settings and features like motion-based retention and scheduled recordings affect video storage.

With motion-based retention, cameras always retain a continuous recording of the most recent 72 hours as a safety net. After that period, the camera intelligently trims footage that contains no motion. Motion-based retention is possible because of the unique way MVs handle motion—analyzing video on the camera itself and indexing it in the cloud. This feature can be turned on with the click of a button and can considerably extend on-camera storage.

Schedules allow users to define when cameras record and when they don't, so you can create templates for groups of cameras and store only what's needed, or turn off recording entirely to only view live footage.

Whatever combination is chosen, the dashboard provides a real-time retention estimate for each camera. This removes the guesswork and makes it easy to define recording policies that work best for every deployment. For organizations with non-negotiable regulatory requirements surrounding storage, optional Cloud Archive licenses are available in a variety of increments up to 365 days.



Viewing video

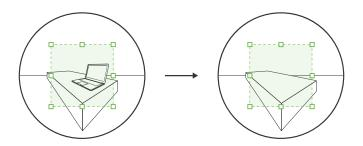
Video can be easily accessed from anywhere, on virtually any device. On laptops, desktops, and mobile tablets, video can be viewed on a browser through the Meraki Vision portal or via an installable progressive web app (PWA) for a native software experience. On smaller mobile devices, like phones, the Meraki app allows you to view video on-the-go.

MV smart cameras are also bandwidth-conscious—intelligently streaming video on the LAN or WAN depending on your connection. When the dashboard detects a local connection to the camera from the viewing device, video is streamed directly from the camera, minimizing WAN usage. When viewing video remotely, the dashboard will create a cloud proxy to securely stream video to the device. All of this is done automatically, requiring no special software, plug-ins, or firewall configurations.

Features like the drag-and-drop video wall help streamline video monitoring, whether on-site or remote. Video walls can be viewed directly on the Meraki dashboard, Vision portal, or Meraki Display application designed for Apple TV. Meraki Display is a great option to simplify deployments as it provides video wall monitoring without the need for a dedicated PC. Video walls can be configured with up to 16 camera feeds per view wall, and set to rotate at specific intervals to allow users to cycle through multiple views. Additionally, motion alerts can be configured to send notifications of activity, including people, keeping users aware even when video is not being watched.

Isolate events intelligently

Meraki MV smart cameras use Motion Search to quickly find important segments of video amongst hours of recordings. Optimized to eliminate noise and false positives, this allows users to retrospectively zero in on relevant events with minimal effort. Simply select elements of the scene that are of interest in the Vision portal and the Meraki platform will return the activity that occurred in that area during the specified time. Missing laptop? Drag the mouse over the area it was last seen to quickly find out when it happened and who was responsible.



Motion Recap further minimizes the amount of video that needs to be watched by summarizing activity in a single image. The composite image is built into the camera and displayed as Motion Search results in the dashboard. This powerful, time-saving feature allows a user to understand the events of a 30-second video clip in a fraction of a second, with just a glance.

Once important footage has been identified, the dashboard makes it easy to share. Video clips can be exported from the camera, shared via a link, and downloaded into an easily viewable MP4 file. No proprietary file formats or special players are required. After video has been exported, the integrity of the file can be verified using the SHA-256 export verification feature built into the dashboard. There are also options for sharing video links as well as a snapshot tool, which is useful for circulating still images.



Analytics built right in

With an industry-leading processor onboard every MV smart camera, advanced analytics using computer vision and machine learning are now easy, scalable, and cost-effective to implement. MV smart cameras can natively detect, classify, and track objects, such as people and vehicles, within a frame. For more advanced applications, Custom computer vision (Custom CV) allows users to deploy and run custom machine learning models directly on MV smart cameras to perform object detections tailored to their unique requirements. These analytics provide valuable insights into office foot traffic or customer behavior patterns straight from the camera, viewable in the dashboard—no servers, special software, or dedicated hardware required.

The Motion Heatmaps feature provides an overview of relative motion in a given area hourby-hour or day-by-day. This paints a picture of general motion trends, helping to understand hot spots, bottlenecks, or busy and free times. These functionalities make it possible to start expecting more from cameras than just security.

In addition to analyzing the visual world, MV smart cameras can also provide insight into sounds with audio analytics. Using the same machine learning and artificial intelligence used to detect objects, cameras can also detect alarms and sirens and provide overall decibel levels for an area. Audio detection can be useful for tying video into alarm systems for better alerting and faster incident response, whereas the overall noise level can be used for architectural acoustics.





Part of something bigger

Cameras are only one part of a physical security system, and the information they hold can help provide context into other system events. MV smart cameras have APIs that make it easy to get eyes on what's happening or use video analytics to provide insight into business processes.

APIs make it possible to programmatically retrieve video links or snapshots to correspond with badge access events or PoS transactions. MV Sense enables further use of the MV machine learning-based computer vision outputs through both REST and MQTT API endpoints. Organizations can request or subscribe to historical, current, or real-time data generated in-camera to create custom business solutions. This provides organizations and developers with processed, high-value data and insights without additional hardware, software, or infrastructure. Smarter cameras = lower total cost of ownership.



To learn more, visit Meraki.com